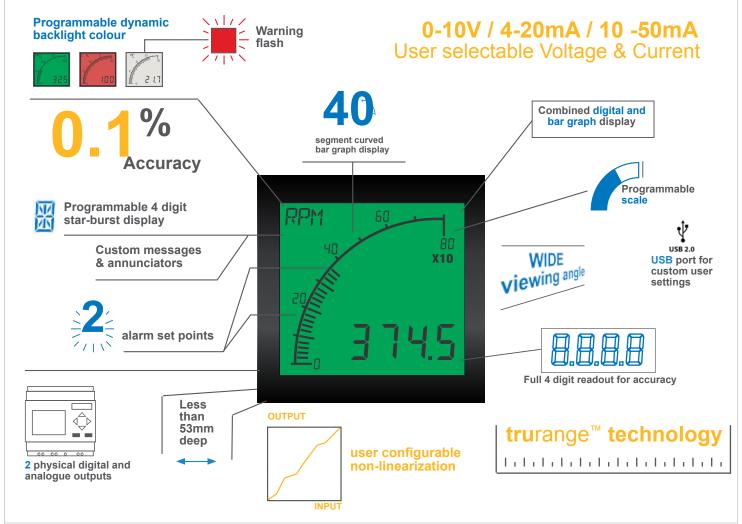


Process Meter with trurange™ technology

Easy to Use. Easy to Read.





Featuring an acclaimed easy-to-read display and a versatile set of inputs, the Process Meter takes the APM into a wide range of new industrial applications.

The programmable scale and custom annunciators mean users can tailor the meter to display their critical parameters exactly how they want, while the dynamic backlighting, in conjunction with setpoints, means operators are visually alerted when a parameter is out of range. The two outputs can be used to control other systems in the process, meaning the APM Process Meter is much more than just a display.

trurange™ technology brings a greater level of accuracy to the APM range through innovative input signal optimization. By using this technology, accuracy of 0.1% or better is now achieved, allowing for more precise measurement, display and control. Non-linear sensors, such as thermocouples and pressure transducers, can also be used thanks to the new APM Configurator application that allows the user to configure up to 20 points in a non-linear conversion table.



Key Features

Large multi-format display that incorporates:

- · 40 segment bar graph display
- · Large 4-digit display
- · Separate Starburst display area for annunciators, custom messages and alarm information
- Dynamic backlight colour

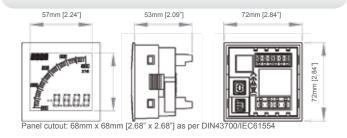
Programmable:

- Display Range (Both Min & Max Values)
- Custom annunciators
- User-selectable backlight color and intensity
- Two independent alarm set-points
- Two independent outputs
- 4-20mA analogue monitor output

Visibility:

- · User-adjustable backlight brightness and colour
- Large display
- Wide viewing angle (horizontal and vertical)
- · Custom annunciators

Dimensions:



INPUT	VOLTAGE	CURRENT
Range (DC)	0 to +/-10VDC	0 - 50mA
Impedance	100ΚΩ	15Ω

ENVIRONMENTAL

Temperature - operating Temperature - storage IP rating (from the front) **POWER SUPPLY**

Nominal Input (AC or DC)

DISPLAY

Accuracy

Number of digits Digit height Number of message characters

Backlight colours

LCD display **OUTPUTS**

Max voltage Max current

Analogue output UL and cUL (Pending), CE

13258 = USB Cable

0.1% 0.01%

> -10 to +60°C -40 to +70°C IP65

12-24 VAC/VDC

4 12mm [0.47"] 4

Red, Green, White Positive or Negative

> 24V 50mA

4-20mA CERTIFICATION

Easy To Use Software

Just plug into any USB port on your PC, run the freely available APM Configurator application and you're off. No drivers required.



How To Order EXAMPLE: APM-PROC APO Series: **Process Meter** Display Type: APO = Positive LCD ANO = Negative LCD Accessories: APM-E200 = Outdoor Enclosure with cutout for 1 APM

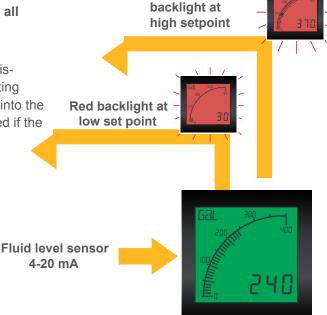


Fluid Level Application

The APM Process Meter is used to display the volume of fluid in the tank. The 4-20mA analog output from the fluid level sensor is scaled to gallons, and the custom annunciator set to "Gal", all via the easy-to-use software application.

High and low setpoints are configured so that the normal green display will flash red when the tank is too full or empty, thereby alerting the operator. Additionally the APM digital outputs are integrated into the tank pumping system and the tank is automatically drained or filled if the setpoints are exceeded.

Tank



Red flashing

Silo Volume Application

The APM Process Meter is used to display the volume of material in the silo, using the analog output from a level sensor.

The signal from the sensor is scaled into the measurement units cubic metres, and the annunciator customised to m³, all via the easy-to-use software. Due to the irregular shape of the silo, the 20-point non linear table is used to correct the non-linear signal from the sensor.

The displayed value accurately shows the volume in the silo. High or low setpoints can be set, and the APM can be integrated into other systems for process control.

