Input Frequency : 0~10kHz

This plug-in type pulse repeater receives contact pulse, voltage pulse or current pulse from the field and converts it into isolated transistor contact pulse or dry contact AC switch pulse.

• 4 ports isolation (input, output, power

supply, ground)
• Can specify pulse generator power supply
to supply 12V DC or 24V DC.

• Vesatile power supply (100V/200V AC, 24V/100V DC)

• If it receives chattering signals, internal input filter (10ms) require-

ment can be selected through switch
• Selection of load resistance and setting of input filter can be made through front face.
2000V AC high voltage proof.

MP1---Model -Generator Power Supply -1 : Pulse generator power supply (12V DČ ±10%) 2 : Pulse generator power supply (24V DC ±10%) Output Signal 1 : Open collector
3 : Dry contact AC switch

Power Supply -

3 : 24V DC ±10% 4 : 85~132V AC/85~150V DC

5 : 170~264V AC

ORDERING INFORMATION ● Model Code : (Example) MP1-11-3

Input & Output				
Input Signal Type :				
Signal Type				
	Dry Voltage Contact			
ON Input	Contact R 2000 or less			
OFF Input	Contact R 100ks or more			

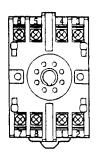
	Signal Type		
	Voltage	Current	
	Pulse	Pulse	
<u>Hi</u> level	2V~50V DC	(2/RL)mA~(50V/RL)mA	
Lo level	-1V~+8V DC	$(-1/R_L)$ mA \sim (+8V/R _L)mA	

Voltage pulse amplitude : 2V or more Max. permissible input voltage: 50V DC or less

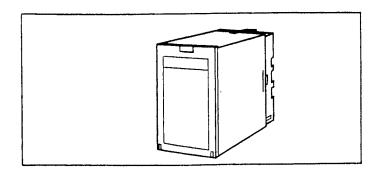
RL: Internal load resistance (ka)

Input Frequency : 0~10kHz		
Input Resistance :		
Contact or voltage pulse: 15kg or more		
Current pulse : Load resistance value		
Current pulse : Load resistance value Input Pulse Width : Minimum 40µs or both ON time		
and OFF time		
Input Contact Rating: 15V DC/15mA or more		
Input Filter: Time constant about 10ms		
Setting ON/OFF can be done from front face		
(Set it at OFF when shipmwent from factory)		
Input frequency range at time of filter setting		
input frequency range at time of fifter setting		
is 100Hz (pulse width more than 3ms or more)		
Generator Power Supply: 12V DC/30mA or 24V DC/30mA		
(with current control circuit at 40~60mA) Internal Load Resistance(RL):None, 200Ω, 500Ω, 1kΩ		
/In case of everent pulse input it can be		
(In case of current pulse input, it can be		
selected by whichever resistance or combination)		
(In case of voltage pulse or dry voltage contact		
input, select none)		
(Set it at none when shipment from factory)		
Output Type : Open collector or dry contact AC		
switch		
Max. Load Resistance:		
Open collector 30V DC/200mA		
Dry contact AC switch 100V AC /200mA		
Relation of Input/Output:		
Output circuit is ON/OFF against input signal		
ON/OFF		
Standard Performance		
Insulation Resistance :		
Over 100MΩ (500V DC) between input~output~		
power supply~ground		
Withstand Voltage:		
2000V AC/minute between input~output~power		
supply~ground		
Temperature Range : $0 \sim 50 \circ$		
Humidity Range: 5~90% RH (no condensation)		
Humidity Range: 5~90% RH (no condensation) Power Voltage: 24V DC±10%		
Power Voltage : 24V DC±10%		
Power Voltage : 24V DC±10% 85~132V AC (47~63Hz)/85~150V DC		
85~132V AC (47~63Hz)/85~150V DC		
85~132V AC (47~63Hz)/85~150V DC or 170~264V AC (47~63Hz)		
85~132V AC (47~63Hz)/85~150V DC or 170~264V AC (47~63Hz) Effect of Power Voltage Fluctuation:		
85~132V AC (47~63Hz)/85~150V DC or 170~264V AC (47~63Hz) Effect of Power Voltage Fluctuation: No errorneous action for power voltage range		
85~132V AC (47~63Hz)/85~150V DC or 170~264V AC (47~63Hz) Effect of Power Voltage Fluctuation: No errorneous action for power voltage range Effect of Ambient Temperature Change:		
85~132V AC (47~63Hz)/85~150V DC or 170~264V AC (47~63Hz) Effect of Power Voltage Fluctuation: No errorneous action for power voltage range Effect of Ambient Temperature Change: No errorneous action for temperature range		
85~132V AC (47~63Hz)/85~150V DC or 170~264V AC (47~63Hz) Effect of Power Voltage Fluctuation: No errorneous action for power voltage range Effect of Ambient Temperature Change: No errorneous action for temperature range		
85~132V AC (47~63Hz)/85~150V DC or 170~264V AC (47~63Hz) Effect of Power Voltage Fluctuation: No errorneous action for power voltage range Effect of Ambient Temperature Change: No errorneous action for temperature range Power Dissipation: 24V DC 70mA, 110V DC 15mA Current Dissipation: 100V AC 5VA, 200V AC 7.5VA		
85~132V AC (47~63Hz)/85~150V DC or 170~264V AC (47~63Hz) Effect of Power Voltage Fluctuation: No errorneous action for power voltage range Effect of Ambient Temperature Change: No errorneous action for temperature range Power Dissipation: 24V DC 70mA, 110V DC 15mA Current Dissipation: 100V AC 5VA, 200V AC 7.5VA * When pulse genrator power supply is not used		
85~132V AC (47~63Hz)/85~150V DC or 170~264V AC (47~63Hz) Effect of Power Voltage Fluctuation: No errorneous action for power voltage range Effect of Ambient Temperature Change: No errorneous action for temperature range Power Dissipation: 24V DC 70mA, 110V DC 15mA Current Dissipation: 100V AC 5VA, 200V AC 7.5VA * When pulse genrator power supply is not used Mounting, Shape & Accessories		
85~132V AC (47~63Hz)/85~150V DC or 170~264V AC (47~63Hz) Effect of Power Voltage Fluctuation: No errorneous action for power voltage range Effect of Ambient Temperature Change: No errorneous action for temperature range Power Dissipation: 24V DC 70mA, 110V DC 15mA Current Dissipation: 100V AC 5VA, 200V AC 7.5VA * When pulse genrator power supply is not used Mounting, Shape & Accessories Materials Case ABS plastic		
85~132V AC (47~63Hz)/85~150V DC or 170~264V AC (47~63Hz) Effect of Power Voltage Fluctuation: No errorneous action for power voltage range Effect of Ambient Temperature Change: No errorneous action for temperature range Power Dissipation: 24V DC 70mA, 110V DC 15mA Current Dissipation: 100V AC 5VA, 200V AC 7.5VA * When pulse genrator power supply is not used Mounting, Shape & Accessories Materials Case ABS plastic Mounting Method Wall and DIN rail mountings		
85~132V AC (47~63Hz)/85~150V DC or 170~264V AC (47~63Hz) Effect of Power Voltage Fluctuation: No errorneous action for power voltage range Effect of Ambient Temperature Change: No errorneous action for temperature range Power Dissipation: 24V DC 70mA, 110V DC 15mA Current Dissipation: 100V AC 5VA, 200V AC 7.5VA * When pulse genrator power supply is not used Mounting, Shape & Accessories Materials Case ABS plastic Mounting Method Wall and DIN rail mountings More than 5mm interval is		
85~132V AC (47~63Hz)/85~150V DC or 170~264V AC (47~63Hz) Effect of Power Voltage Fluctuation: No errorneous action for power voltage range Effect of Ambient Temperature Change: No errorneous action for temperature range Power Dissipation: 24V DC 70mA, 110V DC 15mA Current Dissipation: 100V AC 5VA, 200V AC 7.5VA * When pulse genrator power supply is not used Mounting, Shape & Accessories Materials Case ABS plastic Mounting Method Wall and DIN rail mountings More than 5mm interval is required for close mounting		
85~132V AC (47~63Hz)/85~150V DC or 170~264V AC (47~63Hz) Effect of Power Voltage Fluctuation: No errorneous action for power voltage range Effect of Ambient Temperature Change: No errorneous action for temperature range Power Dissipation: 24V DC 70mA, 110V DC 15mA Current Dissipation: 100V AC 5VA, 200V AC 7.5VA * When pulse genrator power supply is not used Mounting, Shape & Accessories Materials Case ABS plastic Mounting Method Wall and DIN rail mountings More than 5mm interval is required for close mounting Connecting Method M3.5 screw terminal		
85~132V AC (47~63Hz)/85~150V DC or 170~264V AC (47~63Hz) Effect of Power Voltage Fluctuation: No errorneous action for power voltage range Effect of Ambient Temperature Change: No errorneous action for temperature range Power Dissipation: 24V DC 70mA, 110V DC 15mA Current Dissipation: 100V AC 5VA, 200V AC 7.5VA * When pulse genrator power supply is not used Mounting, Shape & Accessories Materials Case ABS plastic Mounting Method Wall and DIN rail mountings More than 5mm interval is required for close mounting Connecting Method M3.5 screw terminal External Dimension 85x50x123mm(HxWxD)		
85~132V AC (47~63Hz)/85~150V DC or 170~264V AC (47~63Hz) Effect of Power Voltage Fluctuation: No errorneous action for power voltage range Effect of Ambient Temperature Change: No errorneous action for temperature range Power Dissipation: 24V DC 70mA, 110V DC 15mA Current Dissipation: 100V AC 5VA, 200V AC 7.5VA * When pulse genrator power supply is not used Mounting, Shape & Accessories Materials Case ABS plastic Mounting Method Wall and DIN rail mountings More than 5mm interval is required for close mounting Connecting Method M3.5 screw terminal External Dimension 85x50x123mm(HxWxD) (including socket)		
85~132V AC (47~63Hz)/85~150V DC or 170~264V AC (47~63Hz) Effect of Power Voltage Fluctuation: No errorneous action for power voltage range Effect of Ambient Temperature Change: No errorneous action for temperature range Power Dissipation: 24V DC 70mA, 110V DC 15mA Current Dissipation: 100V AC 5VA, 200V AC 7.5VA * When pulse genrator power supply is not used Mounting, Shape & Accessories Materials Case ABS plastic Mounting Method Wall and DIN rail mountings More than 5mm interval is required for close mounting Connecting Method M3.5 screw terminal External Dimension 85x50x123mm(HxWxD) (including socket) Weight Body : Abt. 250g		
85~132V AC (47~63Hz)/85~150V DC or 170~264V AC (47~63Hz) Effect of Power Voltage Fluctuation: No errorneous action for power voltage range Effect of Ambient Temperature Change: No errorneous action for temperature range Power Dissipation : 24V DC 70mA, 110V DC 15mA Current Dissipation : 100V AC 5VA, 200V AC 7.5VA * When pulse genrator power supply is not used Mounting, Shape & Accessories Materials Case ABS plastic Mounting Method Wall and DIN rail mountings More than 5mm interval is required for close mounting Connecting Method M3.5 screw terminal External Dimension 85x50x123mm(HxWxD) (including socket) Weight Body : Abt. 250g Socket : Abt. 60g		
85~132V AC (47~63Hz)/85~150V DC or 170~264V AC (47~63Hz) Effect of Power Voltage Fluctuation: No errorneous action for power voltage range Effect of Ambient Temperature Change: No errorneous action for temperature range Power Dissipation: 24V DC 70mA, 110V DC 15mA Current Dissipation: 100V AC 5VA, 200V AC 7.5VA * When pulse genrator power supply is not used Mounting, Shape & Accessories Materials Case ABS plastic Mounting Method Wall and DIN rail mountings More than 5mm interval is required for close mounting Connecting Method External Dimension 85x50x123mm(HxWxD) (including socket) Weight Body: Abt. 250g Socket: Abt. 60g Accessories:		
85~132V AC (47~63Hz)/85~150V DC or 170~264V AC (47~63Hz) Effect of Power Voltage Fluctuation: No errorneous action for power voltage range Effect of Ambient Temperature Change: No errorneous action for temperature range Power Dissipation: 24V DC 70mA, 110V DC 15mA Current Dissipation: 100V AC 5VA, 200V AC 7.5VA * When pulse genrator power supply is not used Mounting, Shape & Accessories Materials Case ABS plastic Mounting Method Wall and DIN rail mountings More than 5mm interval is required for close mounting Connecting Method External Dimension 85x50x123mm(HxWxD) (including socket) Weight Body: Abt. 250g Socket: Abt. 60g Accessories: Spacer		
85~132V AC (47~63Hz)/85~150V DC or 170~264V AC (47~63Hz) Effect of Power Voltage Fluctuation: No errorneous action for power voltage range Effect of Ambient Temperature Change: No errorneous action for temperature range Power Dissipation: 24V DC 70mA, 110V DC 15mA Current Dissipation: 100V AC 5VA, 200V AC 7.5VA * When pulse genrator power supply is not used Mounting, Shape & Accessories Materials Case ABS plastic Mounting Method Wall and DIN rail mountings More than 5mm interval is required for close mounting Connecting Method M3.5 screw terminal External Dimension 85x50x123mm(HxWxD) (including socket) Weight Body: Abt. 250g Socket: Abt. 60g Accessories:		

TERMINAL ARRANGEMENT

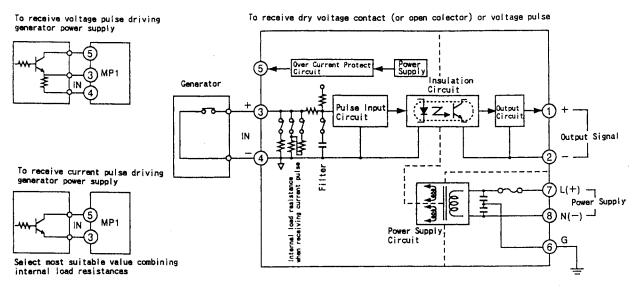


1	OUTPUT	(+)
2	OUTPUT	(-)
3	INPUT	(+)
4	INPUT	(-)
5	INPUT	(PS+)
6	GND	(G)
7	SUPPLY	(L.+)
8	SUPPLY	(N-)



Note: When power of MP1 is turned on/off, one pulse may be counted by the pulse input device which connects to the MP1.

BLOCK DIAGRAM



EXTERNAL DIMENSION

