

TMS/TMM88 Dynamic

MAXIMUM PRECISION IN DYNAMIC APPLICATIONS.



Dynamic inclination sensors

MAXIMUM PRECISION IN DYNAMIC APPLICATIONS



CE

Additional information

Fields of application3
Detailed technical data3
Ordering information4
Dimensional drawings5
PIN assignment6
Accessories7

Product description

The inclination sensors from the TMS/ TMM Dynamic product family are setting new standards with respect to signal quality and response time. Thanks to an intelligent sensor fusion filter, not only are they extremely quick to respond – they are also highly precise, even when influenced by external accelerations. The foundation for this is a six-axis iner-

At a glance

- Single-axis (360°) and two-axis (+/-90°) inclination sensors based on a six-axis IMU
- Intelligent sensor fusion filter
- Highly accurate even with dynamic movements

Your benefits

- Inclination measurement in two axes without mutual interference
- Single-axis angle measurement over the full 360° with configurable zero point
- High signal quality and quick response time thanks to innovative and powerful sensor fusion algorithm

tial measurement unit (IMU), consisting of an acceleration sensor and a gyroscope that is based on MEMS technology. Various configuration options enable the dynamic inclination sensors to be flexibly adapted to the application. The rugged design with enclosure ratings up to IP69 is able to withstand even the harshest ambient conditions.

- Interfaces: CANopen, SAE J1939
- Programmable with the PGT-12-Pro
- Temperature range: -40 °C to +80 °C
- Shock resistance: 100 g
- Enclosure rating: IP67/69
- Access to raw data of the acceleration sensor and gyroscope opens up additional application possibilities
- Use under the harshest conditions possible thanks to completely encapsulated electronics and high enclosure rating
- Flexible configuration via CANopen or SAE J1939 as well with the PGT-12-Pro

www.sick.com/TMS_TMM88_Dynamic

For more information, simply enter the link or scan the QR code and get direct access to technical data, CAD design models, operating instructions, software, application examples, and much more.



Automated guided vehicle systems

• Crane and lifting technology

Fields of application

- Agricultural and forestry machinery
- Construction machinery
- Special vehicles

Detailed technical data

Performance

Number of axis	1
	2
Measuring range	
1-dimensional	360°
2-dimensional	±90°
Resolution	0.01°
Static accuracy	±0.3°
Dynamic accuracy	±0.5°
Temperature coefficient (zero point)	Typ. ±0,01°/K ¹⁾
Limit frequency	0.1 Hz 25 Hz, 8. range (with digital filter)
Interference suppression time for sensor fusion filter	100 ms 10,000 ms
Sampling rate	200 Hz
Initialization time	120 ms
Additional information	
Pitch (Euler angle)	± 90° (Pitch) ± 180° (Roll)
Pitch (quaternion)	Scalar parts w, vector parts x, y, z
Acceleration	± 8 g (x-, y-, z-axis)
Turning rate	± 250 °/s (x-, y-, z-axis)

 $^{\scriptscriptstyle 1)}$ Reffering to the temperature of 25 °C.

Interfaces

	CANopen	SAE J1939
Communication interface	CANopen	SAE J1939
Device profile	CiA DSP-410	-
Address setting	0127, default: 10	0253 (Address Claiming: 0240), default: 128
Data transmission rate (baud rate)	10 kbit/s 1,000 kbit/s, Default: automatic baud rate detection	250 kbit/s 500 kbit/s, default: 250 kbit/s
Status information	Via status LED	
Bus termination	Via external terminator	
Parameterising data	Zeroset Limit frequency Interference suppression time Sensor fusion Preset value Inverting of counting direction	
Programmable/configurable	Over PGT-12-Pro	

Electrical data

Connection type	Male connector, 1 x M12, 5-pin Female connector, 1 x M12, 5-pin	
Operating voltage range	8 V DC 36 V DC	
Current consumption	< 15 mA @ 24 V	
Reverse polarity protection	V	
Short-circuit protection of the outputs	V	
MTTFd: mean time to dangerous failure	619 years (EN ISO 13849-1)	

Mechanical data

Dimensions	
Plastic PBT	66 mm x 90 mm x 36 mm
Aluminum	58 mm x 90 mm x 31 mm
Mass	200 g
Housing material	Plastic PBT
	Aluminum

Ambient data

EMC	EN 61326-1, EN ISO 14982, EN ISO 13309
Enclosure rating	IP67/IP69 (according to IEC 60529)
Working temperature range	-40 °C +80 °C
Storage temperature range	-40 °C +85 °C
Resistance to shocks	100 g, 6 ms (according to EN 60068-2-27)
Resistance to vibration	10 g, 10 Hz 2,000 Hz (according to EN 60068-2-6)

Ordering information

CANopen

• Resolution: 0.01°

Number of axis	Measuring range	Туре	Part no.
1-dimensional	360°	TMS88D-ACI360	1098668
		TMS88D-PCI360	1094483
2-dimensional ±	1.00%	TMM88D-ACI090	1098669
	± 90°	TMM88D-PCI090	1094485

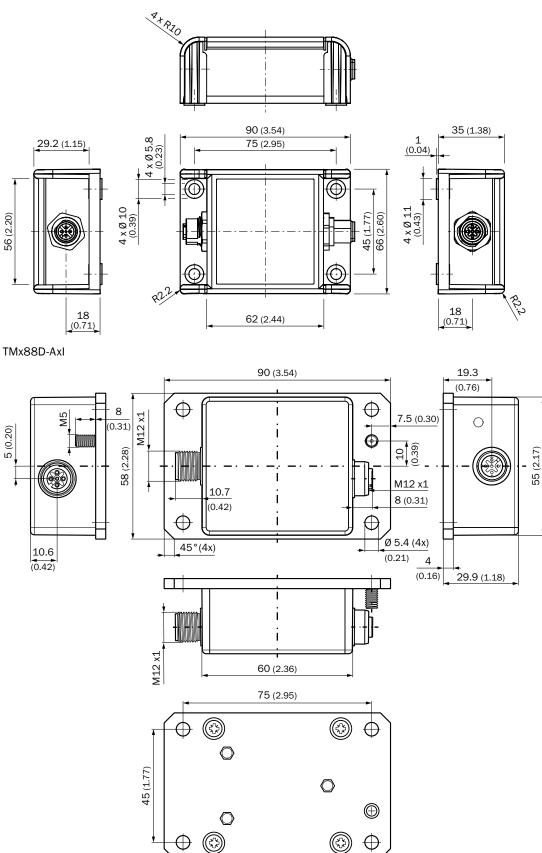
SAE J1939

• Resolution: 0.01°

Number of axis	Measuring range	Туре	Part no.
1-dimensional	360°	TMS88D-AJI360	1098670
		TMS88D-PJI360	1094486
2-dimensional ± 90°	TMM88D-AJI090	1098671	
	± 90'	TMM88D-PJI090	1094488

Dimensional drawings (Dimensions in mm (inch))

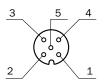
TMx88x-PxI



PIN assignment



PIN Male connector M12, 5-pin	Signal	Function
1	CAN Shield	Shielding
2	VDC	Supply voltage
3	GND/CAN GND	OV (GND)
4	CAN high	CAN signal
5	CAN low	CAN signal



PIN Female connector M12, 5-pin	Signal	Function
1	CAN Shield	Shielding
2	VDC	Supply voltage
3	GND/CAN GND	OV (GND)
4	CAN high	CAN signal
5	CAN low	CAN signal

Accessories

Connection systems

Adapters and distributors

T-junctions

Figure	Brief description	Туре	Part no.
Se	Head A: female connector, M12, 5-pin, A-coded Head B: male connector, M12, 5-pin, A-coded	DSC- 1205T000025KM0	6030664

Dimensional drawings → page 9

Y-junctions

Figure	Brief description	Length of cable	Туре	Part no.
1.3.3	Head A: female connector, M12, 5-pin, straight, A-coded Head B: female connector, M12, 5-pin, straight, A-coded Male connector, M12, 5-pin, straight, A-coded Cable: CAN, Power	0.5 m	Y-CAN cable	6027647

Dimensional drawings -> page 9

Plug connectors and cables

Connecting cables

Figure	Brief description	Length of cable	Туре	Part no.
	Head A: female connector, M12, 5-pin, straight Head B: Flying leads Cable: CANopen, DeviceNet™, shield- ed, 2 x 0,34 mm ² + 2 x 0,25 mm ² + 1 x 0,34 mm ² , 6.7 mm	2 m	DOL-1205-G02MY	6053041
		5 m	DOL-1205-G05MY	6053042
Illustration may differ		10 m	DOL-1205-G10MY	6053043

Dimensional drawings -> page 9

Connection cables

Figure	Brief description	Length of cable	Туре	Part no.
	Head A: female connector, M12, 5-pin, straight Head B: female connector, D-Sub, 9-pin, straight Cable: CANopen, shielded, 5 x 0.34 mm ² , 5.9 mm	-	DDL-2D05-G0M- 5BC9	2083805
	Head A: female connector, M12, 5-pin,	2 m	DSL-1205-G02MY	6053044
	straight Head B: male connector, M12, 5-pin,	5 m	DSL-1205-G05MY	6053045
Illustration may differ	straight Cable: CANopen, DeviceNet™, PUR, halogen-free, shielded, 2 x 0,34 mm ² + 2 x 0,25 mm ² + 1 x 0,34 mm ² , 6.7 mm	10 m	DSL-1205-G10MY	6053046

Dimensional drawings -> page 9

Field-attachable connectors

Figure	Brief description	Туре	Part no.
Co.	Head A: female connector, M12, 5-pin, straight Cable: CANopen, DeviceNet™, shielded	DOS-1205-GA	6027534
	Head A: male connector, M12, 5-pin, straight, A-coded Cable: CANopen, DeviceNet™, shielded	STE-1205-GA	6027533

Dimensional drawings -> page 9

Other connectors and cables

Figure	Brief description	Туре	Part no.
	Head A: male connector, M12, 5-pin, straight Cable: CANopen, unshielded	CAN male connector	6021167

Dimensional drawings -> page 9

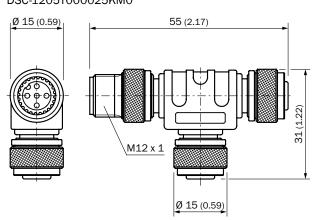
Further accessories

Programming and configuration tools

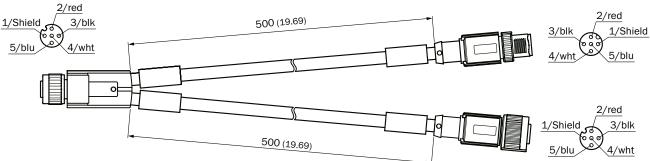
Figure	Brief description	Туре	Part no.
	Hand-held programming device for the programmable SICK AHS/AHM36 CANopen encoders, TMS/TMM61 CANopen inclination sensors, TMS/TMM88 CANopen, TMS/ TMM88 Analog, and wire draw encoders with AHS/AHM36 CANopen. Compact dimen- sions, low weight, and intuitive operation.	PGT-12-Pro	1076313

Dimensional drawings for accessories (Dimensions in mm (inch))

Adapters and distributors DSC-1205T000025KM0

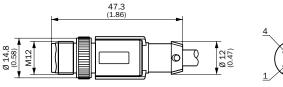


Y-CAN cable



Plug connectors and cables

DOL-1205-GxxMY

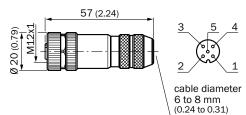


plug connector M12 x1, straight, screened

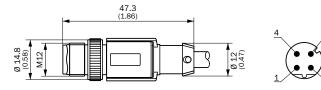


- 2 Red
- 3 Black ④ White
- ⑤ Blue

DOS-1205-GA





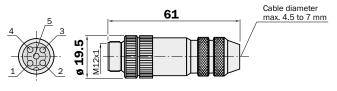


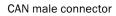
plug connector M12 x1, straight, screened

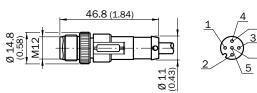
① Shield wire

- 2 Red
- 3 Black
- ④ White (5) Blue









REGISTER AT WWW.SICK.COM TO TAKE ADVANTAGE OF OUR FOLLOWING SERVICES FOR YOU

Access information on net prices and individual discounts.

- Easily order online and track your delivery.
- Check your history of all your orders and quotes.
- Create, save, and share as many wish lists as you want.
- Use the direct order to quickly order a big amount of products.
- Check the status of your orders and quotes and get information on status changes by e-mail.
- Save time by using past orders.
- Easily export orders and quotes, suited to your systems.



SERVICES FOR MACHINES AND PLANTS: SICK LifeTime Services

Our comprehensive and versatile LifeTime Services are the perfect addition to the comprehensive range of products from SICK. The services range from product-independent consulting to traditional product services.



SICK AT A GLANCE

SICK is a leading manufacturer of intelligent sensors and sensor solutions for industrial applications. With more than 8,800 employees and over 50 subsidiaries and equity investments as well as numerous agencies worldwide, SICK is always close to its customers. A unique range of products and services creates the perfect basis for controlling processes securely and efficiently, protecting individuals from accidents, and preventing damage to the environment.

SICK has extensive experience in various industries and understands their processes and requirements. With intelligent sensors, SICK delivers exactly what the customers need. In application centers in Europe, Asia, and North America, system solutions are tested and optimized in accordance with customer specifications. All this makes SICK a reliable supplier and development partner.

Comprehensive services round out the offering: SICK LifeTime Services provide support throughout the machine life cycle and ensure safety and productivity.

That is "Sensor Intelligence."

Worldwide presence:

Australia, Austria, Belgium, Brazil, Canada, Chile, China, Czech Republic, Denmark, Finland, France, Germany, Great Britain, Hungary, Hong Kong, India, Israel, Italy, Japan, Malaysia, Mexico, Netherlands, New Zealand, Norway, Poland, Romania, Russia, Singapore, Slovakia, Slovenia, South Africa, South Korea, Spain, Sweden, Switzerland, Taiwan, Thailand, Turkey, United Arab Emirates, USA, Vietnam.

Detailed addresses and further locations → www.sick.com

